# Transfer Center Updates

**Emily Burt** 

Solano Community College Transfer Center

### Transfer Center Program Standards

The governing board of each community college district shall recognize transfer as one of its primary missions, and shall place priority emphasis on the preparation and transfer of underrepresented students, including African-American, Chicano/Latino, American Indian, disabled, lowincome and other students historically and currently underrepresented in the transfer process.

## Solano Transfer Center–What do we do?

- Help students understand the process of transfer from start to finish
- Assist with the application process
- Connect students with university representatives and programs
- Coordinate events
- Work with articulation officer to maintain GE worksheets and identify areas of need, provide updates

### **Transfer Services**

1-1 Appointments (phone or Zoom)
Daily Zoom Drop-in Hours
Weekly Workshops
Guest Speakers/Representative Presentations

### **Transfer Statistics**

### Transfer Velocity - 2013-2014

The initial group or cohort of first-time students is evaluated six years after initial enrollment in order to determine if they have shown behavioral intent to transfer. If by six years after initial enrollment a student has completed twelve credit units and attempted transfer-level math or English, the student then enters into the Transfer Cohort and that student's transfer outcome is calculated for a variety of time frames ranging from three years after initial enrollment to as high as twelve years after initial enrollment, time allowing. Obviously, more recent cohorts will have a smaller range of time windows available with the more recent cohort showing transfer rates for just three years, four years, five years, etc. after initial enrollment at a CCC.

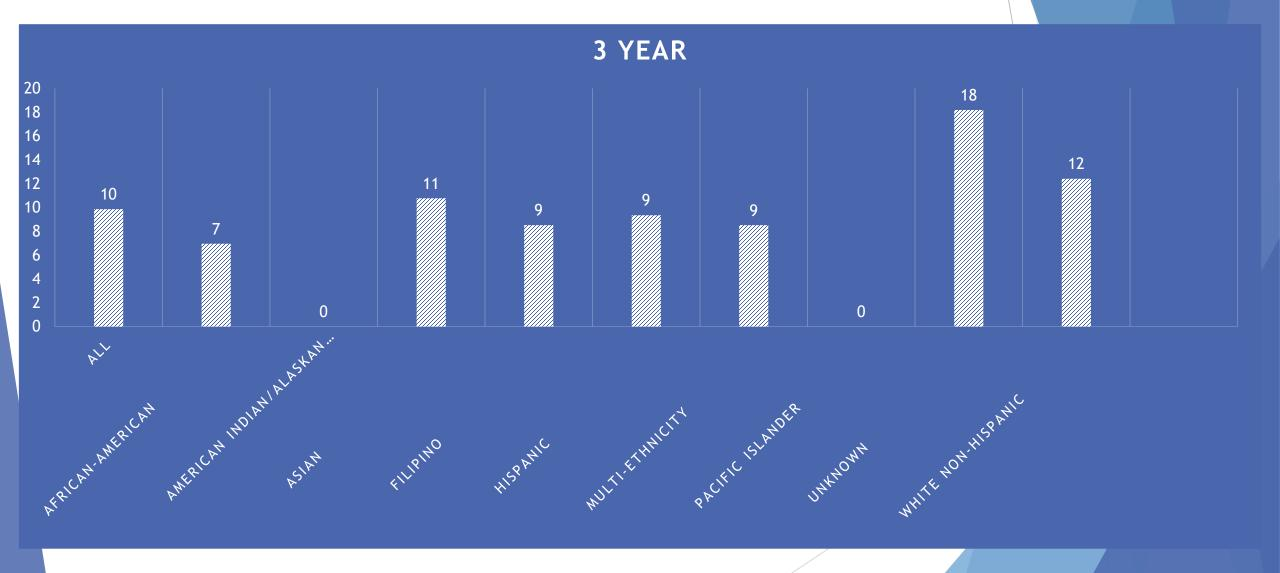
#### Transfer Rate (all students - 1195)

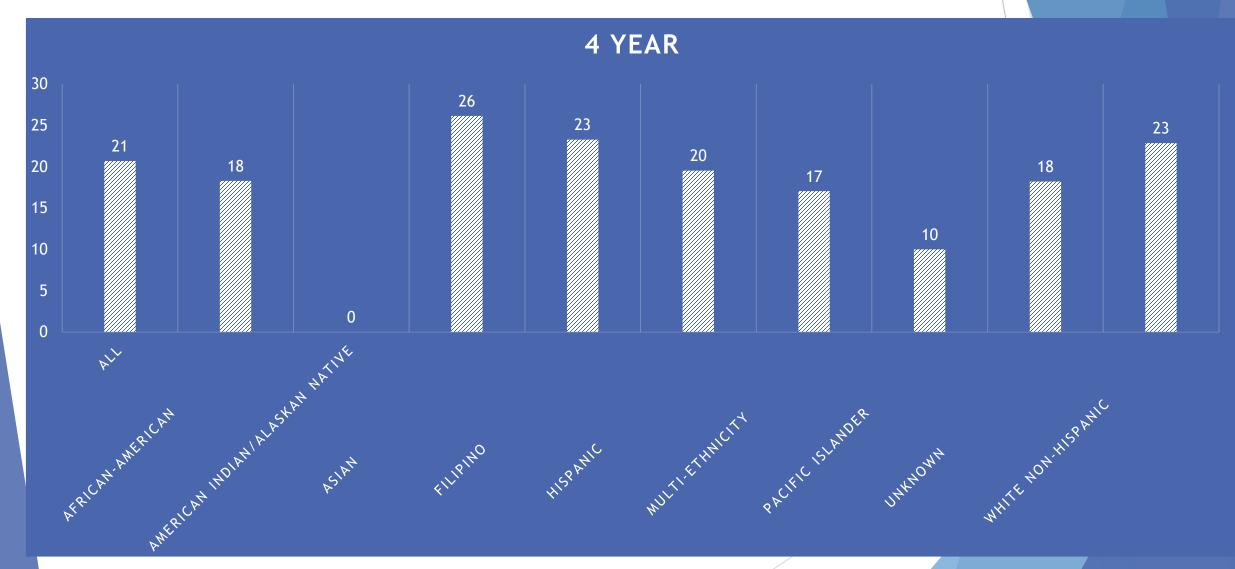
#### Solano

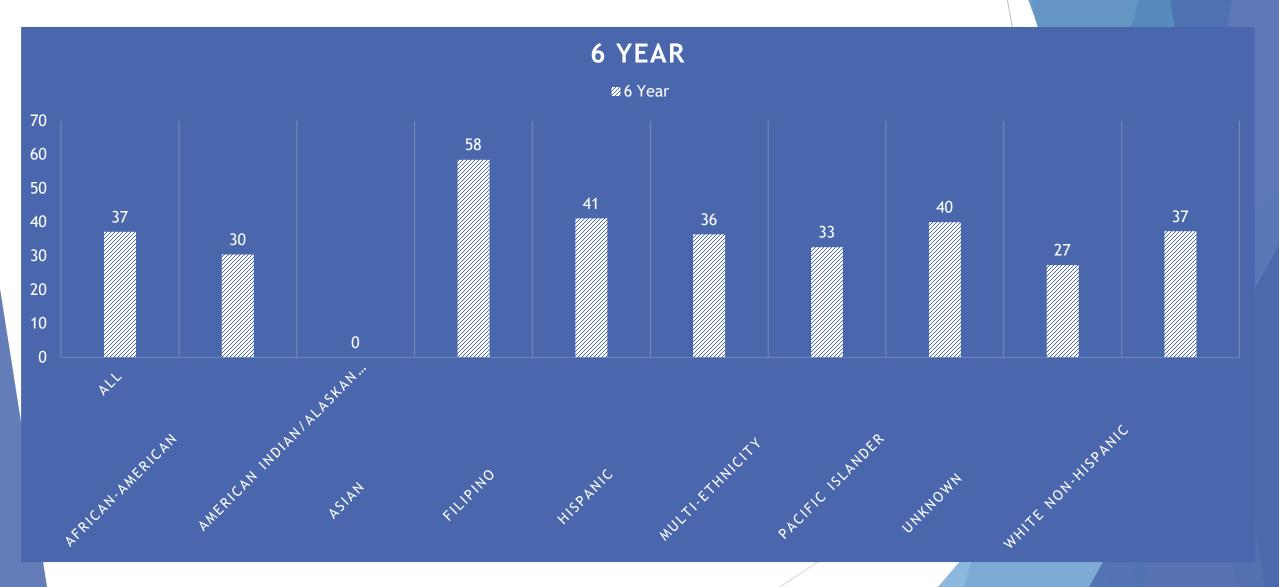
- ▶ 2 year 2%
- ▶ 3 year 10%
- ▶ 4 year 21%
- ▶ 5 year 32%
- ▶ 6 year 37%
- ▶ 7 year 41%
- ▶ 8 year 44%

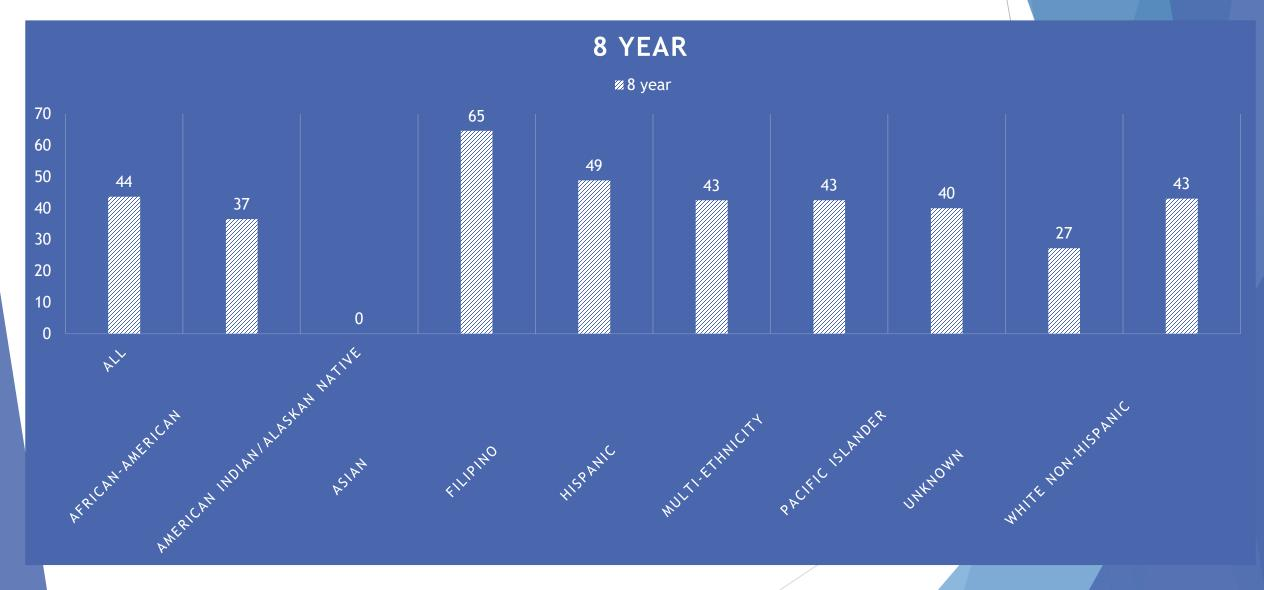
#### Statewide

- ▶ 2 year 3%
- ▶ 3 year 10%
- ▶ 4 year 23%
- ▶ 5 year 33%
- ▶ 6 year 40%
- ▶ 7 year 44%
- ▶ 8 year 47%









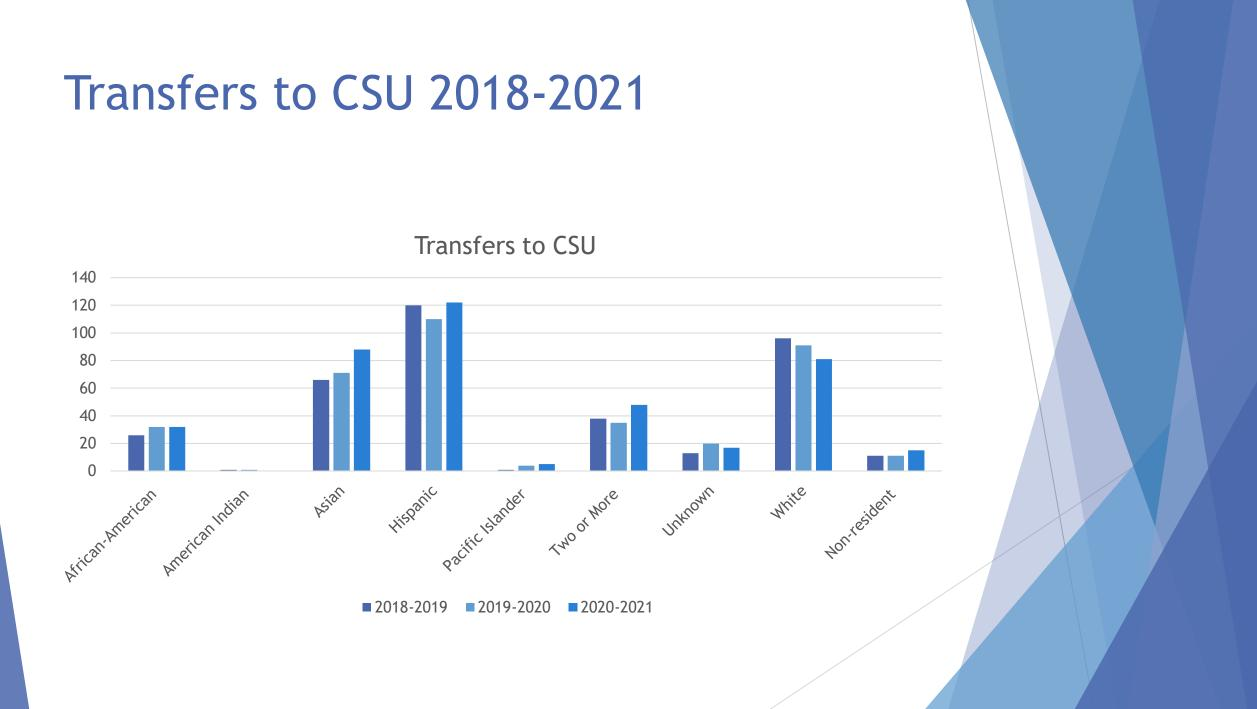
#### Transfer Rate - Students with Disabilities

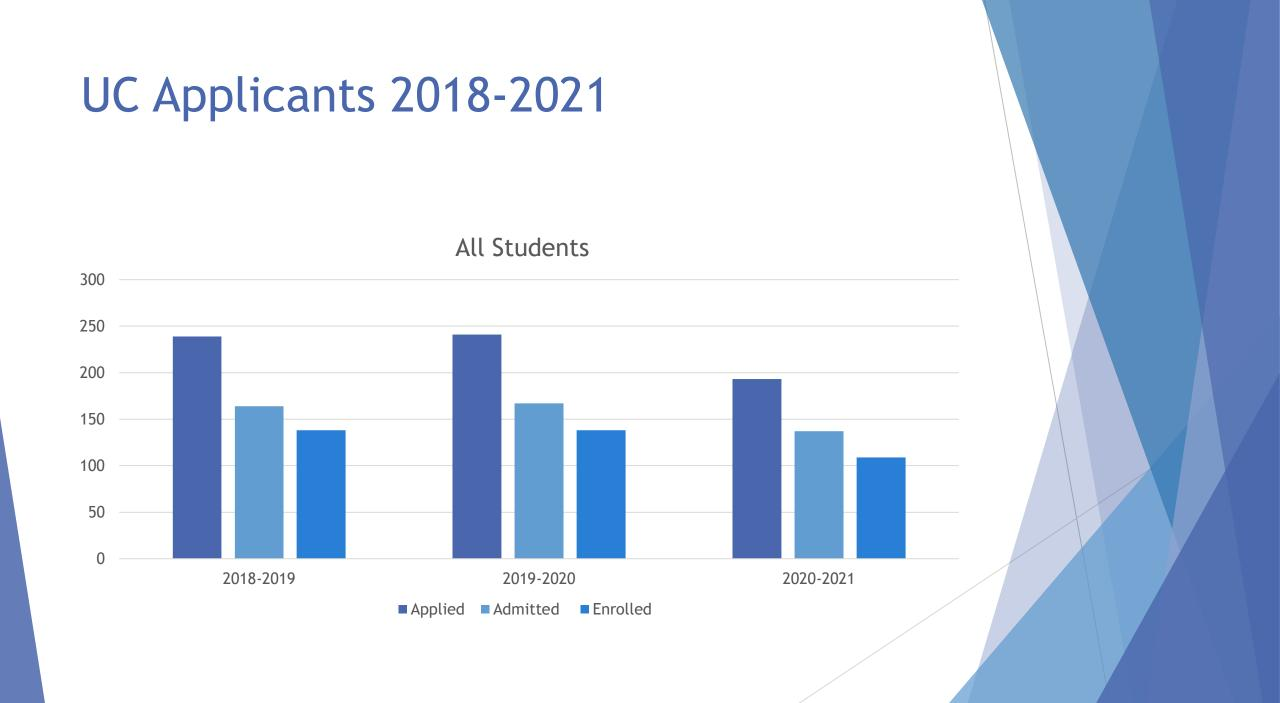
#### All Students

- ▶ 2 year 2%
- ▶ 3 year 10%
- ▶ 4 year 21%
- ▶ 5 year 32%
- ▶ 6 year 37%
- ▶ 7 year 41%
- ▶ 8 year 44%

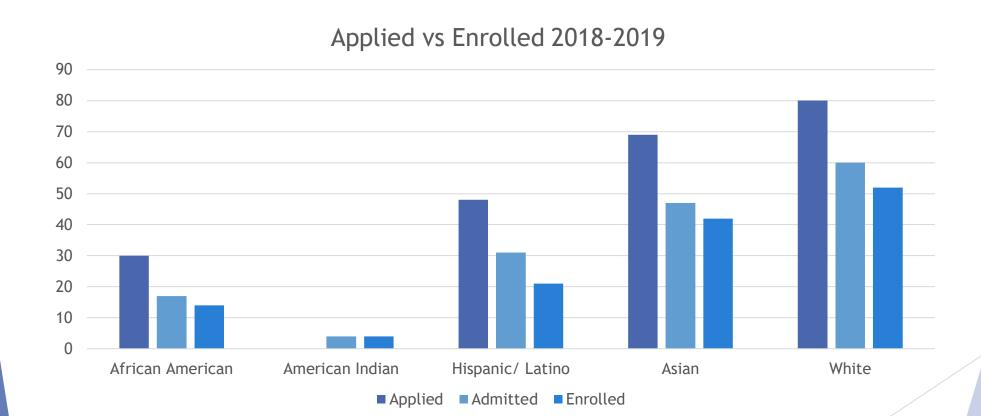
#### Students with Disabilities

- ▶ 2 year 5%
- ▶ 3 year 7%
- ▶ 4 year 12%
- ▶ 5 year 24%
- ▶ 6 year 29%
- ▶ 7 year 29%
- ▶ 8 year 36%

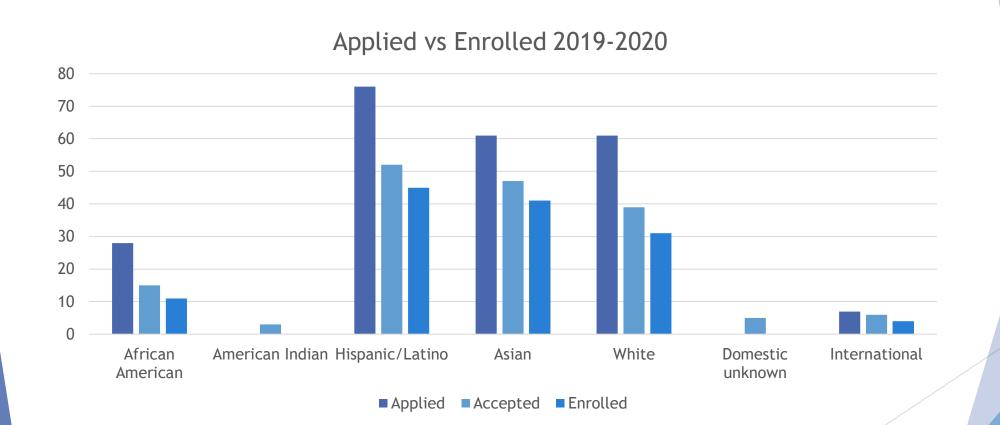




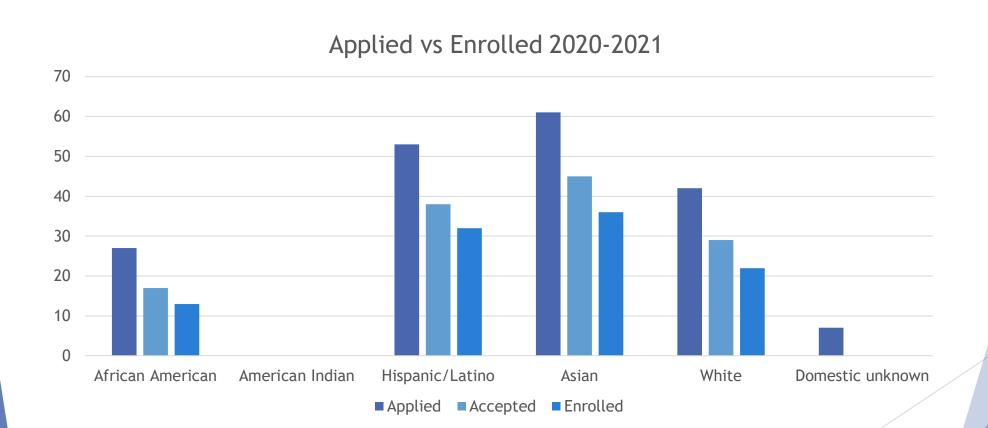
### UC Applicants by Ethnicity



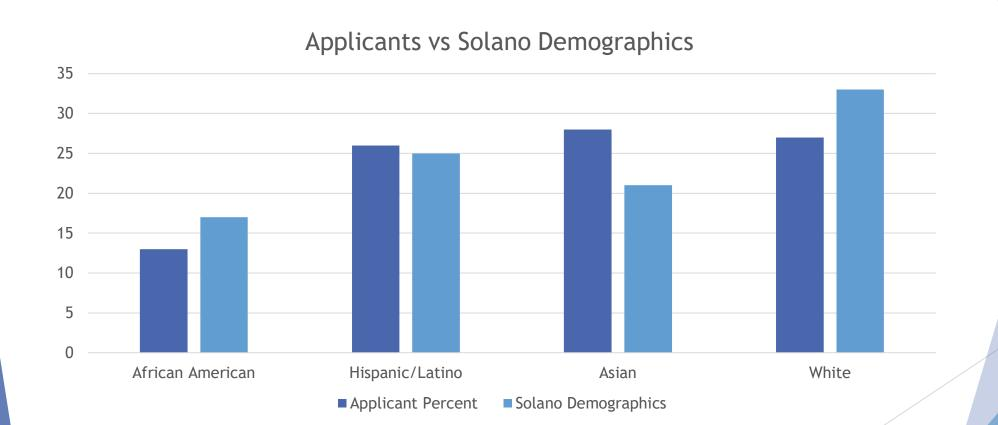
### UC Applicants by Ethnicity



### UC Applicants by Ethnicity



#### % of Applicants by Ethnicity 2018-2021





- Demonstrated need for support for Black/African American students, American Indian/Alaska Native students, students with disabilities
- Increase student application/transfer to UC
- Investigate admitted vs enrolled

#### Transfer Center Needs/Goals

#### College-wide

- Better communication tools
- Funding
- Prioritization of transfer
- Course Offerings
- Faculty/Instructional
  - ► Talk to your students about transfer
  - Advertise transfer events, provide extra credit
  - Allow guest speakers to visit your courses
- Transfer Center
  - Engage with staff, faculty, and students to draw awareness to transfer center
  - Meet students where they are at
  - Coordinate with on-campus resources and off-campus partners to bring information to students

#### **Transfer Center Information**

Emily Burt Transfer Center/Articulation Coordinator <u>emily.burt@solano.edu</u> OR <u>transfer@solano.edu</u> 707-864-7158 Website: solano.edu/transfer Events calendar: solano.edu/transfer/events.php Appointments: students should email or call Zoom drop-in hours and links can be found on the TC events calendar